



Overview

tailBeacon is a 2020 compliant, near zero-install, Class B1S ADS-B UAT transmitter and WAAS GPS integrated into a wing tip position light. The power transcoder decodes replies from legacy Mode C and Mode S transponders.

14 CFR §91.227 compliant.
Smart phone configurable over WiFi.

Features

UAT Transmitter

 Meets the performance requirements of TSO-154c Class B1S. RTCA DO-282B Class B1S

Position Light

 Meets performance requirements of TSO-C30c Type III

WAAS GPS

- Integrated RAIM processor for Security and Integrity protection
- SBAS corrections and health messages used to detect and correct satellite range errors
- Satellite pseudo range step errors detected and excluded
- SBAS fast and long-term corrections applied Power Transcoder
- Decodes altitude and squawk via aircraft electrical system

Certification

 Pending certification via approved model list (AML) for STC'd installation on hundreds of aircraft makes and models


Patents Pending

Regulatory

• FCC ID 2AFFTUAT016R

ADS-B Out: §91.225, §91.227, AC 20-165B

GNSS Position: AC 20-165BPosition Light: SAE/AS8037



Technical Specifications

echnical Specifications			
Specification	Value		
Input Voltage	11-31V DC		
Operating Power	3watts		
Size	92x43x73mm		
Weight	70grams		
SDA/SIL	2/3		
Operating Temp	-45 to 80°C		
978MHz UAT Transmitter			
Power	DO-282B Medium Power		
Classification			
WAAS GPS			
Tracking	-166dBm		
Reacquisition	-160dBm		
Cold Start	-148dBm		
LED Position Light			
Color	Aviation White		
Intensity	40 candelas		
Wi-Fi Configuration			
Physical	802.11b/g/n		
Арр	iOS, Android		
Compatibility			
Power Transcoder			
Decodes Mode A,C and S via DC input			





Operating Limitations

The conditions and tests required for STC approval of tailBeacon are minimum performance standards. The installer must determine if the conditions are appropriate for installation on a specific aircraft.

Continued Airworthiness

There is no requirement for periodic service, inspection or preventative maintenance for continued airworthiness of tailBeacon.

2020 Regulatory Compliance

tailBeacon meets the Minimum Operational Performance Standards of DO-282B Class B1S, and meets the performance requirements of TSO-C154c. When installed in accordance with the installation instructions of this guide, the device complies with the aircraft requirements of 14 CFR 91.227.

Installation Procedures

tailBeacon is rear position light. The assembly should be mounted as far outboard on the aircraft as practical, parallel to the vertical and horizontal centerlines of the aircraft. Ensure that when mounted, the antenna fin is oriented vertically with the longer fin toward the ground. The top of the assembly should be free from obstructions.

- 1. Remove the existing aft position light.
- 2. Detach the power wire(s).
- 3. Connect the red wire to the switched power wire.
- 4. tailBeacon may be grounded to the aircraft structure via the mounting screws. However, it may be necessary to connect the black wire to the battery ground.
- 5. Mount tailBeacon using the two supplied #4 screws.

Environmental Specifications

Conditions	DO-160G	Description of Conducted Tests
Conditions	Section	Description of Conducted Tests
Temperature and Altitude	4.0	Equipment tested to Category B2
Low temperature ground	4.5.1	-55°C
survival		
Low Temperature Short-Time	4.5.1	-45°C
Operating		
Low Temperature Operating	4.5.2	-45°C
High Temperature Operating	4.5.4	+70°C
High Temperature Short-Time	4.5.3	+70°C
Operating		
High Temperature Ground	4.5.3	+85°C
Survival		0 5 1 1 1 7000 5 11
Loss of Cooling	4.5.5	Cooling air not required (+70°C operating without
Altitude	4.6.1	cooling) 25.000feet
	4.6.1	
Decompression		Equipment identified as Category B2 – no test
Overpressure	4.6.3 5.0	Equipment identified as Category B2 – no test
Temperature Variation		Equipment tested to Category A Equipment tested to Category C
Humidity	6.0 7.2	
Operation Shocks		Equipment tested to Category B
Crash Safety Vibration	7.3 8.0	Equipment tested to Category B type 5 Aircraft zone 5: type 4 (Multi Engine) to Category S
		level L, type 5 (Single Engine) to Category S level M Aircraft zone 3: type 1 (Helicopters) to Category U level H
Explosion	9.0	Equipment identified as Category X – no test
Waterproofness	10.0	Equipment identified as Category S
Fluids Susceptibility	11.0	Equipment identified as Category X – no test
Sand and Dust	12.0	Equipment identified as Category S
Fungus	13.0	Equipment identified as Category X – no test
Salt Spray	14.0	Equipment identified as Category S
Magnetic Field	15.0	Equipment identified as Category B
Power Input	16.0	Equipment identified as Category BX
Voltage Spike	17.0	Equipment identified as Category B
AF Conducted Susceptibility	18.0	Equipment identified as Category B
Induced Signal Susceptibility	19.0	Equipment identified as Category AC
RF Susceptibility	20.0	Equipment identified as Category TT
RF Emissions	21.0	Equipment identified as Category B
Lightening Induced Transient Susceptibility	22.0	Equipment identified as Category XXXX – no test
Lightening Direct Effects	23.0	Equipment identified as Category X - no test
Icing	24.0	Equipment identified as Category X – no test
Electrostatic Discharge	25.0	Equipment identified as Category X - no test
Fire, Flammability	26.0	Equipment identified as Category C

Configuration Procedures

Download the "uAvionix skyBeacon Installer" app from the iOS App store or Google Play.

Connect to skyBeacon



Turn on power to your skyBeacon



Connect to the skyBeacon Wi-Fi network (Beacon-xxxx)

OPEN WI-FI SETTINGS



Return to this app to continue





Changes to the existing position light circuit breaker rating are not required.



CONFIGURE

Anonymous Mode:

When checked, this enables the tailBeacon to transmit a self-assigned ICAO and sets a random Call Sign when the squawk code matches the defined VFR squawk code (1200). When enabled, the operator will not be eligible to receive ATC services.

Call Sign:

The CALL SIGN can be up to an 8 digit code that corresponds to the tail number of the aircraft. (0-9, A-F). Note: This is typically your aircraft N-number (eg N12345), unless otherwise advised by the FAA or ATC.

ICAO Number:

The ICAO address is a 24-bit number issued to the aircraft by the registration authority of the aircraft. These addresses are usually written as a 6-digit hexadecimal number.

Emitter Type:

To assist ATC tracking of aircraft, an aircraft category can be transmitted. Select the aircraft category that most closely matches the aircraft.

Vso (knots):

This parameter allows tailBeacon to automatically switch between airborne and ground modes.

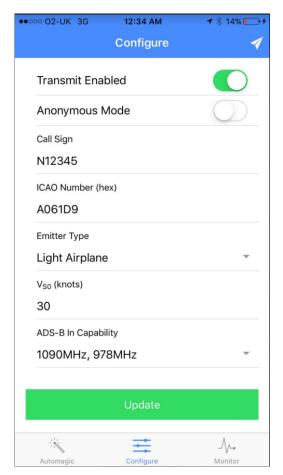
ADS-B In Capability:

Sets the ADS-B In equipment capability reporting.



MONITOR

The monitor screen allows the installer to check the configuration parameters and internal operation of tailBeacon, such as the GPS position and transponder reply decoder.



Operating Procedures

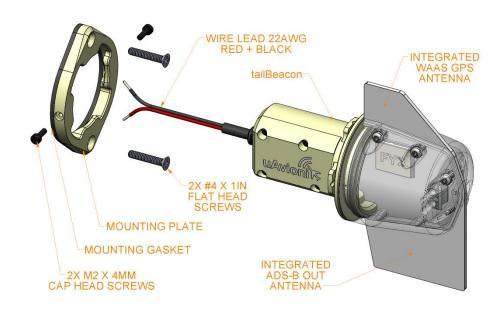
tailBeacon must be enabled (turned ON) during all phases of flight including surface movement operations.

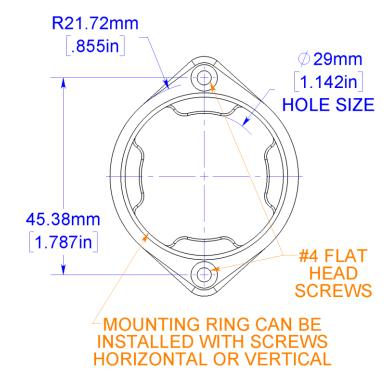
System Status (RED) LED Operation:

LED Operation	Meaning
On (Constant)	Device Failure
	Internal Self-test failure
	Invalid ICAO configured
Blinking	Function Failure
	No GPS Signal
	ADS-B Broadcast Failure
Off	No Failure



tailBeacon





uAvionix products are warranted to be free from defects in material and workmanship for one year from the of installation in the aircraft. For the duration of the warranty period, uAvionix, at its sole option, will repair or replace any product which fails in normal use. Such repairs or replacement will be made at no charge to the customer for parts or labor, provided that the customer shall be responsible for any transportation cost.